# Kindergarten Sight Word Sentences

By Erica @ Confessions of a Homeschooler

## Erica Made Designs, LLC Terms of Use

All downloads on <u>www.confessionsofahomeschooler.com</u> and its contents are copyright of Erica Made Designs, LLC © 2012. All rights reserved.

# Personal Use Only:

My downloads are provided to you for your own personal use. Accordingly, you agree that you will not copy, reproduce, alter, modify, create derivative works, or publicly display any content from my downloads, except for your own personal, non-commercial use. You may post pictures of your family using my downloads on your personal blog provided that Confessions of a Homeschooler is properly attributed in the post.

**No Redistribution.** You may not reproduce, repackage, or redistribute the contents of COAH downloads, in whole or in part, for any reason.

**No Commercial Use.** My downloads may not be used for commercial purposes. For example, you may not do any of the following: use the downloads to sell a product or service; use the download to increase traffic to your Web site for commercial reasons, such as advertising sales.

Any use of the downloads that infringes upon the intellectual property rights of Confessions of a Homeschooler or that is for commercial purposes will be investigated, and the owner shall have the right to take appropriate civil and criminal legal action.

### Modifications of Terms.

I shall have the right to modify the terms of this Agreement at any time, which modification shall be effective immediately and shall replace all prior Agreements.

### You are more than welcome to:

- Save the files on your computer and print off copies for yourself (or classroom) whenever you would like.
- Link directly to my site {or blog}, www.confessionsofahomeschooler.com, to share my files with others.
- Write blog posts showing images of your students using my files as long as proper credit to Confessions of a Homeschooler is given.

# YOU MAY NOT:

- Host any of my files on your own or other sites.
- Alter or sell any of my files.
- Sell files to make a profit: All files are for personal use only. You may NOT use my items for sale or profit. ~ i.e. print them off, laminate them and sell them to others.
- Transmit or store any resources on any other website or other form of electronic retrieval system.
- All downloads are copyright protected. Not to be distributed, transferred, or shared in any form.

Clipart: Clipart used by permission from www.clipart.com

If you have any questions please feel free to email me directly at <a href="mailto:erica@confessionsofahomeschooler.com">erica@confessionsofahomeschooler.com</a>. I will do my best to respond promptly.

Name:					
				l drive <b>a</b>	fast car!
		<u> </u>			
Trace the word ar	nd read the w	ord out loud.			
Write the word an	d read the w	ord out loud.			
Cut out the letters	at the bottor	m of the page and pa	aste them in the	right squares to co	mplete the sentence:
I drive	5	fast	car!		
Write your sight w	ord on the bl	ank lines to complet	e the sentence:		
I drive	$\ni$	fast	- car!		
		_			
Write a sentence ι	using your ne	w sight word and rea	ad it out loud.		
	Соруг	ight © 2012 Erica Made Desig	ns, LLC - www.confessio	onsofahomeschooler.com	

Name:   like milk and cookies!
Trace the word and read the word out loud.
Write the word and read the word out loud.
Cut out the letters at the bottom of the page and paste them in the right squares to complete the sentence:
I like mik cookies.  Write a sentence using your new sight word and read it out loud.
Copyright © 2012 Erica Made Designs, LLC - www.confessionsofahomeschooler.com  Cut out letters ->  Cut out

Name: Put your books away please!
Trace the word and read the word out loud.
CWCY CWCY CWCY
Write the word and read the word out loud.
Cut out the letters at the bottom of the page and paste them in the right squares to complete the sentence:  Put your books  Write your sight word on the blank lines to complete the sentence:
Put your books please
Write a sentence using your new sight word and read it out loud.
Copyright © 2012 Erica Made Designs, LLC - www.confessionsofahomeschooler.com  Cut out letters ->   Cut out lette

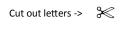
Name:  That is a big fish!  Trace the word and read the word out loud.
Write the word and read the word out loud.
Cut out the letters at the bottom of the page and paste them in the right squares to complete the sentence:  That is a fish!  Write your sight word on the blank lines to complete the sentence:
That is a fish!
Write a sentence using your new sight word and read it out loud.
Copyright © 2012 Erica Made Designs, LLC - www.confessionsofahomeschooler.com  Cut out letters ->  Cut out letters ->

Name:  The sky is blue!
Trace the word and read the word out loud.
Write the word and read the word out loud.
Cut out the letters at the bottom of the page and paste them in the right squares to complete the sentence:  The sky is .
Write your sight word on the blank lines to complete the sentence:
The sky is
Write a sentence using your new sight word and read it out loud.
Copyright © 2012 Erica Made Designs, LLC - www.confessionsofahomeschooler.com
Cut out letters -> 🗶 🔘 🔲 🔲

lame:			·
			That dog <b>can</b> run fast!
	<u> </u>	<u> </u>	
ace the word	and read the word out loud.		
/rite the word	and read the word out loud.		
ut out the lette	rs at the bottom of the page and p	paste them in the	right squares to complete the sentence:
That	doq	rı	ın fast!
IIIGI	409		11 1 401.
/rite your sight	word on the blank lines to comple	ete the sentence:	
That	dog	r	un fast!
IIIGI	<del>409</del> — —	'	dir i dor.
/rite a sentenc	e using your new sight word and re	ead it out loud.	
	Copyright © 2012 Erica Made Desi	igns, LLC - www.confessio	onsofahomeschooler.com
	Cut out letters -> 🗶		$\supset$

Name:  Come out to play?
Trace the word and read the word out loud.
COME COME COME
Write the word and read the word out loud.
Cut out the letters at the bottom of the page and paste them in the right squares to complete the sentence:  Out to play?
Write your sight word on the blank lines to complete the sentence:
Can you out to play?
Write a sentence using your new sight word and read it out loud.

Copyright © 2012 Erica Made Designs, LLC - www.confessionsofahomeschooler.com











Name:  He went down the ladder.				
Trace the word and read the word out loud.				
Write the word and read the word out loud.				
Cut out the letters at the bottom of the page and paste them in the right squares to complete the sentence:				
He went the ladder.				
Write your sight word on the blank lines to complete the sentence:				
He went the ladder.				
Write a sentence using your new sight word and read it out loud.				
Copyright © 2012 Erica Made Designs, LLC - www.confessionsofahomeschooler.com				
Cut out letters → ※ O				

Name:Can you find my ball? .				
Trace the word and read the word out loud.				
Write the word and read the word out loud.				
Cut out the letters at the bottom of the page and paste them in the right squares to complete the sentence:				
Can you my ball?				
Write your sight word on the blank lines to complete the sentence:				
Can you my ball?				
Write a sentence using your new sight word and read it out loud.				
Copyright © 2012 Erica Made Designs, LLC - www.confessionsofahomeschooler.com				
Cut out letters -> 岩 🕂 🔼				

Name:
What is that net for?.
Trace the word and read the word out loud.
Write the word and read the word out loud.
Cut out the letters at the bottom of the page and paste them in the right squares to complete the sentence:  \text{Vhat is that net}
Write your sight word on the blank lines to complete the sentence:
What is that net ?
Write a sentence using your new sight word and read it out loud.
Copyright © 2012 Erica Made Designs, LLC - www.confessionsofahomeschooler.com
Cut out letters -> 寒 📥 🔘

Name:					
Trace the word and read the word out loud.  That was a funny joke!					
Write the word and read the word out loud.					
Cut out the letters at the bottom of the page and paste them in the right squares to complete the sentence:					
That was a joke!					
Write your sight word on the blank lines to complete the sentence:					
That was a joke?					
Write a sentence using your new sight word and read it out loud.					
Copyright © 2012 Erica Made Designs, LLC - www.confessionsofahomeschooler.com					
Cut out letters -> 😹 📥 🔼 🗇 📉					

Name:	gout laud		<i>₹\$11</i>	 <b>go</b> to park!		
Write the word and read the word						
Cut out the letters at the bottom of the page and paste them in the right squares to complete the sentence:  Let's to the park!  Write your sight word on the blank lines to complete the sentence:  Let's to the park!  Write a sentence using your new sight word and read it out loud.						
Copyright	© 2012 Erica Made Designs, LLC	- www.confessionsofahomeschooler.c	om			





Name:
Trace the word and read the word out loud.
Write the word and read the word out loud.
Cut out the letters at the bottom of the page and paste them in the right squares to complete the sentence:  The page and paste them in the right squares to complete the sentence:  The paint is a sentence of the page and paste them in the right squares to complete the sentence:  The paint is a sentence of the page and paste them in the right squares to complete the sentence:
Write your sight word on the blank lines to complete the sentence:
Can you me paint?
Write a sentence using your new sight word and read it out loud.
Copyright © 2012 Erica Made Designs, LLC - www.confessionsofahomeschooler.com
Cut out letters -> 🦟 🔲 💮 —

Name:	
<u>-</u>	lere is my toothbrush!
nere	0000
Trace the word and read the word out loud.	9
Write the word and read the word out loud.	
Cut out the letters at the bottom of the page and paste them in the right squa	res to complete the sentence:
is my toothk	orush!
Write your sight word on the blank lines to complete the sentence:	
• , , ]	1 1 1
is my tooth	ibrush!
Write a sentence using your new sight word and read it out loud.	
Copyright © 2012 Erica Made Designs, LLC - www.confessionsofahomesch	ooler.com
Cut out letters -> 🗶 📘 🔘 ㄱ	Φ

Name:				
-	-			I can jump
				very high!
				•••••
	_			Millianini
Trace the word and read	the word out loud.		4	
<u>ī</u> J	<u>ī</u> J	Ī J	<u>ī</u> J	Ţ J
<u> </u>	<u> </u>	<u> </u> 	<u> </u>	<u> </u>
Write the word and read t	he word out loud.			
Cut out the letters at the b	oottom of the page and			nplete the sentence:
Mirita your eight word on	the blank lines to comp	loto the contence.		
Write your sight word on	the blank lines to compl	iete the sentence:	. 1	
can J	jump ve	ery hiç	gh!	
Write a sentence using yo	ur new sight word and I	read it out loud.		
	Copyright © 2012 Erica Made De	esigns, LLC - www.confession	onsofahomeschooler.com	
Cut out let	ters -> 🗶 🛏			

Name:
The soup is <b>in</b> the pot.
Trace the word and read the word out loud.
Write the word and read the word out loud.
Cut out the letters at the bottom of the page and paste them in the right squares to complete the sentence:
The soup is the pot.
Write your sight word on the blank lines to complete the sentence:
The soup is the pot.
Write a sentence using your new sight word and read it out loud.
Copyright © 2012 Erica Made Designs, LLC - www.confessionsofahomeschooler.com
Cut out letters -> 🛞 🕂

Name:					
Trace the word a	nd road the we	is Is			That pig <b>is</b> very fat!
Trace the word a	•	•	•	•	•
	13	13		15	(5)
Write the word a	nd read the wo	rd out loud.			
Cut out the letter	<b>!'''</b>		d paste them in the		omplete the sentence:
Write your sight v	vord on the bla	ank lines to comp	olete the sentence:	:	
That	pig _		very	fat!	
Write a sentence	using your new	v sight word and	read it out loud.		
	Copyrig	ght © 2012 Erica Made D	Designs, LLC - www.confess	ionsofahomeschooler.com	
	Cut out letters ->	×	·		

Name:
I like snow,
it is fun!
Trace the word and read the word out loud.
• 1 • 1 • 1 • 1 • 1 
Write the word and read the word out loud.
Cut out the letters at the bottom of the page and paste them in the right squares to complete the sentence:
I like snow, is fun!
Write your sight word on the blank lines to complete the sentence:
I like snow, is fun!
Write a sentence using your new sight word and read it out loud.
Copyright © 2012 Erica Made Designs, LLC - www.confessionsofahomeschooler.com
Cut out letters -> 🧩 💮 — •

Name:    Man can he jump!
Write the word and read the word out loud.
Cut out the letters at the bottom of the page and paste them in the right squares to complete the sentence:  Man can he  Write your sight word on the blank lines to complete the sentence:  Man can he  Write a sentence using your new sight word and read it out loud.
Copyright © 2012 Erica Made Designs, LLC - www.confessionsofahomeschooler.com  Cut out letters → ※ □ □ □ □ □

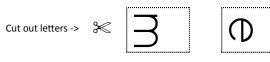
Name:
Swim little fish, swim!
Trace the word and read the word out loud.
Write the word and read the word out loud.
Cut out the letters at the bottom of the page and paste them in the right squares to complete the sentence:
Swim fish, swim!
Write your sight word on the blank lines to complete the sentence:
Swim fish, swim!
Write a sentence using your new sight word and read it out loud.
Copyright © 2012 Erica Made Designs, LLC - www.confessionsofahomeschooler.com
Cut out letters ->   ──────────────────────────────────

Name:
Look at that cute cat!
Trace the word and read the word out loud.
TOOK TOOK TOOK
Write the word and read the word out loud.
Cut out the letters at the bottom of the page and paste them in the right squares to complete the sentence:
at that cute cat!
Write your sight word on the blank lines to complete the sentence:
at that cute cat!
Write a sentence using your new sight word and read it out loud.
Copyright © 2012 Erica Made Designs, LLC - www.confessionsofahomeschooler.com
Cut out letters -> 🦟 🔲 O

Name:
Trace the word and read the word out loud.
Write the word and read the word out loud.
Cut out the letters at the bottom of the page and paste them in the right squares to complete the sentence:  Let's a good pie!
Write your sight word on the blank lines to complete the sentence:  Let's a good pie!  Write a sentence using your new sight word and read it out loud.
Copyright © 2012 Erica Made Designs, LLC - www.confessionsofahomeschooler.com
Cut out letters →   Cut o

Name:
me to your leader!
Trace the word and read the word out loud.
Write the word and read the word out loud.
Cut out the letters at the bottom of the page and paste them in the right squares to complete the sentence:  Take to your leader!
Write your sight word on the blank lines to complete the sentence:
Take to your leader!
Write a sentence using your new sight word and read it out loud.
Copyright © 2012 Erica Made Designs, LLC - www.confessionsofahomeschooler.com







Name:
Is that <b>my</b> blue cow?
Trace the word and read the word out loud.
Write the word and read the word out loud.
Cut out the letters at the bottom of the page and paste them in the right squares to complete the sentence:
Is that blue cow?
Write your sight word on the blank lines to complete the sentence:
Is that blue cow?
Write a sentence using your new sight word and read it out loud.
Copyright © 2012 Erica Made Designs, LLC - www.confessionsofahomeschooler.com





Name:
I do <b>not</b> like that snake!
Trace the wend and read the wend out lovel
Trace the word and read the word out loud.
Write the word and read the word out loud.
Cut out the letters at the bottom of the page and paste them in the right squares to complete the sentence:
I do like that snake!
Write your sight word on the blank lines to complete the sentence:
I do like that snake!
I do ilke that shake!
Write a sentence using your new sight word and read it out loud.
Copyright © 2012 Erica Made Designs, LLC - www.confessionsofahomeschooler.com
Cut out letters -> 🛞 🔘 🔠 🕂

Name:
I will take <b>one</b> bite.
one
Trace the word and read the word out loud.
ONS ONS ONS ONS
Write the word and read the word out loud.
Cut out the letters at the bottom of the page and paste them in the right squares to complete the sentence:
I will take bite.
Write your sight word on the blank lines to complete the sentence:
I will take bite.
Write a sentence using your new sight word and read it out loud.
Copyright © 2012 Erica Made Designs, LLC - www.confessionsofahomeschooler.com
Cut out letters →   O  D

Name:
I like to play in the snow.
Write the word and read the word out loud.
Cut out the letters at the bottom of the page and paste them in the right squares to complete the sentence:  I like to in the snow.
Write your sight word on the blank lines to complete the sentence:  I like to in the snow.
Write a sentence using your new sight word and read it out loud.
Copyright © 2012 Erica Made Designs, LLC - www.confessionsofahomeschooler.com
Cut out letters -> 🤏 🔽 🖳

Name:
That chick has a <b>red</b> rag.
red
Trace the word and read the word out loud.
Write the word and read the word out loud.
Cut out the letters at the bottom of the page and paste them in the right squares to complete the sentence:
That chick has a rag.
Write your sight word on the blank lines to complete the sentence:
That chick has a rag.
Write a sentence using your new sight word and read it out loud.
Copyright © 2012 Erica Made Designs, LLC - www.confessionsofahomeschooler.com
Cut out letters -> 🦟 🦳

Name:
He likes to
run all day!
Trace the word and read the word out loud.
Write the word and read the word out loud.
Cut out the letters at the bottom of the page and paste them in the right squares to complete the sentence:
He likes to all day!
Write your sight word on the blank lines to complete the sentence:
He likes to all day!
all day:
Write a sentence using your new sight word and read it out loud.
Copyright © 2012 Erica Made Designs, LLC - www.confessionsofahomeschooler.com
Cut out letters -> 🤏 🔼 🔲

Name:
SOIO  The ghost said boo!
Trace the word and read the word out loud.
Write the word and read the word out loud.
Cut out the letters at the bottom of the page and paste them in the right squares to complete the sentence:  The ghost boo!
Write your sight word on the blank lines to complete the sentence:
The ghost boo!
Write a sentence using your new sight word and read it out loud.
Copyright © 2012 Erica Made Designs, LLC - www.confessionsofahomeschooler.com
Cut out letters → 🦟 🕜 🖳 —• 🔘

Name:	
	The frog can <b>see</b> a fly.
see	2 3 3
Trace the word and read the word out loud.	EL LES BOR
Write the word and read the word out loud.	
Cut out the letters at the bottom of the page and past	a them in the right squares to complete the contence:
The frog can	a fly!
Write your sight word on the blank lines to complete	
The frog can	a fly!
<u> </u>	<del> /</del>
Write a sentence using your new sight word and read	it out loud.
Copyright © 2012 Erica Made Designs, I	LC - www.confessionsofahomeschooler.com
Cut out letters -> 🔏 🕜	$\Box$

Name:
Can the bird fly?
Trace the word and read the word out loud.
Write the word and read the word out loud.
Cut out the letters at the bottom of the page and paste them in the right squares to complete the sentence:
Write your sight word on the blank lines to complete the sentence:
Can bird fly?
Write a sentence using your new sight word and read it out loud.
Copyright © 2012 Erica Made Designs, LLC - www.confessionsofahomeschooler.com







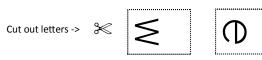
Name:
Trace the word and read the word out loud.
Write the word and read the word out loud.
Cut out the letters at the bottom of the page and paste them in the right squares to complete the sentence:
He has heads!
He has heads.
Write a sentence using your new sight word and read it out loud.
Copyright © 2012 Erica Made Designs, LLC - www.confessionsofahomeschooler.com
Cut out letters -> 🗶 🛨 🔼 🦳

Name: This dude like to skate!	es
Trace the word and read the word out loud.	
Write the word and read the word out loud.	
This dude likes skate!	<b>;</b> :
Write your sight word on the blank lines to complete the sentence:  This dude likes skate!	
Write a sentence using your new sight word and read it out loud.	
Copyright © 2012 Erica Made Designs, LLC - www.confessionsofahomeschooler.com  Cut out letters ->  Cut out	

Name:
TWO I can see two fish.
Trace the word and read the word out loud.
Write the word and read the word out loud.
Cut out the letters at the bottom of the page and paste them in the right squares to complete the sentence:  I can see fish.
Write your sight word on the blank lines to complete the sentence:
l can see fish.
Write a sentence using your new sight word and read it out loud.
Copyright © 2012 Erica Made Designs, LLC - www.confessionsofahomeschooler.com
Cut out letters -> 🗏 🕂 🔘 🧲

Name:
Trace the word and read the word out loud.
Trace the word and read the word out load.
Write the word and read the word out loud.
Cut out the letters at the bottom of the page and paste them in the right squares to complete the sentence:
The balloon will go !
Write your sight word on the blank lines to complete the sentence:
The balloon will go !
Write a sentence using your new sight word and read it out loud.
Write a sentence asing your new signe word and read to out load.
Copyright © 2012 Erica Made Designs, LLC - www.confessionsofahomeschooler.com
Cut out letters -> 🛠 🔼

Name:				
Trace the word and r	read the wor	d out loud.		We like to camp outside.
\		\	\\\\\\\\\\\\\\\\\\\\\\\\\\\\\\\\\\\\\\	\\\\\\\\\\\\\\\\\\\\\\\\\\\\\\\\\\\\\\
Write the word and r	ead the wor	d out loud.		
			them in the right squares t	
Write your sight word	d on the blar	ık lines to complete th	ne sentence:	
	like	to can	np outsic	de.
Write a sentence usir	ng your new	sight word and read it	out loud.	
	Copyrigh	t © 2012 Erica Made Designs, LL	C - www.confessionsofahomeschooler.c	com





Name:
Where did my sock go?  Trace the word and read the word out loud.
I I I I I I I I I I I I I I I I I I I
Write the word and read the word out loud.
Cut out the letters at the bottom of the page and paste them in the right squares to complete the sentence:
Three disentence doing your new organic world and reduct out rough
Copyright © 2012 Erica Made Designs, LLC - www.confessionsofahomeschooler.com
Cut out letters → ※

Name:
Trace the word and read the word out loud.  My pet duck is yellow.
Write the word and read the word out loud.
Cut out the letters at the bottom of the page and paste them in the right squares to complete the sentence:
My pet duck is
Write your sight word on the blank lines to complete the sentence:
My pet duck is
Write a sentence using your new sight word and read it out loud.
Copyright © 2012 Erica Made Designs, LLC - www.confessionsofahomeschooler.com
Cut out letters -> $\ll$ $\sim$ $\bigcirc$ $\bigcirc$ $\bigcirc$ $\bigcirc$

Name:
Do you like to skip?
Trace the word and read the word out loud.
Write the word and read the word out loud.
Cut out the letters at the bottom of the page and paste them in the right squares to complete the sentence:
Do like to skip?
Write your sight word on the blank lines to complete the sentence:
Do like to skip?
Write a sentence using your new sight word and read it out loud.
Copyright © 2012 Erica Made Designs, LLC - www.confessionsofahomeschooler.com
Cut out letters -> 🙈 🦳 🔘